



and heating, an entertainment system, LED lighting, fridge & microwave. The Getaway family 1 - 5 Layout has everything the family will ever need whilst travelling Australia's beautiful destinations.







GETAWAY TOURER – STANDARD SPECIFICATIONS



INTERIOR

- Complite Poly Floor
- Full Laminate Splashback and Benchtops
- Stylish Positive Locking Door
- Large stylish Grab Handle on entry wall at door
- L-shape Lounge (no TIC cushion Inc)
- Internal roof height of 6'6"
- Recessed Cook Top with Lid Over Stove
- Bedhead Padding
- Innerspring Mattress
- Queen 6'2" Master
- Premium Vinyl Flooring
- Lift-up Under Bed Storage (main bed only)
- Drawers on Metal Runners
- Latches with Gas Struts
- Plastic Cutlery Drawer Insert
- Telescopic Nuova Table Leg
- Plush Upholstery with Side Swabs to Dinette
- Smoke Detector
- Fire Extinguisher

ELECTRICAL

- Battery 1 x 300Ah Lithium
- 2 x 220 Solar Panels
- Projecta PM235c Smart Charger
- Omni-Directional Digital Antenna
- 170l Compressor Fridge
- Roof-top Reverse Cycle Air Conditioning
- Microwave Oven
- 12V Rangehood
- 3 x Gas and 1 x 240 Hotplates with Griller
- 24" DVD Combo
- 3 x LED External Awning Lights (Amber/White)
- LED Interior Lighting Throughout
- 2 x LED Reading Lights in Bedroom
- 2 x LED Reading Lights in Lounge and 1 Per Bunk
- External TV Bracket
- 12 Pin Trailer Plug
- Power Points (2 x Bedroom, 1 x Kitchen, 1 x Lounge, 1 x At Each Bunk)
- 240V 15amp Inlet And 240V 10amp Outlet Circuit Breaker And Earth Leakage
- 12v/USB Socket at Kitchen Table, Outside Table and Bunks
- TV Coaxial Point at Outside Table
- Entry Light and Grab Handle

EXTERIOR

- Composite Sandwich Panel Roof
- High Density PVC Frame and Panelling to the Front Quarter
- Meranti Timber Side and Rear Frame
- White 3mm Ally composite Cladding
- Black External Trim
- Checker Plate Front, Sides and Rear
- Security Mesh Locking Door
 Radius Cnr Main Door
- Checker Plate Door Entry Surround
- Roll-out Awning
- Double Glazed Push-out Windows and Integrated Blinds
- Galvanised Front Tunnel Boot with Access Doors
- Wheel Spats
- 2 x LED Mini Roof Skylight with Blinds and Flyscreens (1 in Bedroom + 1 in Lounge)
- External Fold Down Picnic Table

PLUMBING

- 2 x Up to 95L Water Tanks
- 2 x 9Kg Gas Bottles
- Cassette Toilet
- Gas/Electric Hot Water System
- 12V Water Pump
- Large Deep Bowl Stainless Kitchen Sink with Drainer
- Filtered Water Tap at Kitchen Sink
- Flick Mixer Taps Kitchen (and Ensuite Models)
- Mains Pressure Water Inlet
- Waste Water Outlet
- Lockable Water Tank Inlet
- Water Tank Gauges
- A-Frame Mains Pressure Tap
- External Gas Bayonet near Front Tunnel Boot

- Leaf Spring Suspension
- Supagal Australian Made Heavy Duty Chassis
- 205/70/R15 Light Truck Tyres and 15" Alloy Wheels
- 10" Electric Brakes to All Wheels
- 50mm Ball Coupling
- Lockable Coupling with Twin Safety Chains
- Breaksafe Break-Away Safety System
- A-Frame Tap with Protection
- Water Tank Stoneguards
- 8" Jockey Wheel
- Wind Up Jack
- Galvanised Wheel Arches
- Heavy Duty 2 Arm Bumper
- Spare Wheel Fitted to Bumper Bar Bolt On
- Drop Down Stabilizer Stands



The "Odyssey" is our entry level semi offroad. Designed with flexibility and comfort in mind, this option is set to have you travelling in style with whomever and wherever the adventure leads you. Whether you're a solo explorer, or prefer to adventure with others, this van has you covered with a layout to suit everyone. Featuring luxe interiors alongside high end appliances including a reverse cycle A/C, entertainment system, fridge, microwave and LED lighting throughout, you'll be sure to have all you need to tour the country in comfort.







*Optional upgraded hardware shown in these images

ODYSSEY - SEMI OFF ROAD - STANDARD SPECIFICATIONS



INTERIOR

- Complite Poly Floor
- Full Laminate Splashback and Benchtops
- Stylish Positive Locking Door
- Large Stylish Grab Handle on Entry Wall at Door
- L-Shape Lounge (No TIC Cushion Inc)
- Internal Roof Height of 6'6"
- Recessed Cook Top with Lid Over Stove
- Bedhead Padding
- Innerspring Mattress
- Queen 6'2" Master
- Premium Vinyl Flooring
- Lift-up Under Bed Storage (Main Bed Only)
- Drawers on Metal Runners
- Latches with Gas Struts
- Plastic Cutlery Drawer Insert
- Telescopic Nuova Table Leg
- Plush Upholstery with Side Swabs to Dinette
- Smoke Detector
- Fire Extinguisher

ELECTRICAL

- Battery 1 x 300Ah Lithium
- 2 x 220 Solar Panels
- Projecta PM335c Smart Charger
- Omni-Directional Digital Antenna
- 170l Compressor Fridge
- Roof-top Reverse Cycle Air Conditioning
- Microwave Oven
- 12V Rangehood
- 3 x Gas and 1 x 240 Hotplates with Griller
- 24" DVD Combo
- 3 x LED External Awning Lights (Amber/White)
- LED Interior Lighting Throughout
- 2 x LED Reading Lights in Bedroom
- 2 x LED Reading Lights in Lounge and 1 Per Bunk
- External TV Bracket
- 12 Pin Trailer Plug
- Power Points (2 x Bedroom, 1 x
 Kitchen, 1 x Lounge, 1 x At Each Bunk)
- 240V 15amp Inlet And 240V 10amp Outlet Circuit Breaker And Earth Leakage
- 12v/USB Socket at Kitchen Table, Outside Table and Bunks
- TV Coaxial Point at Outside Table
- Entry Light and Grab Handle

EXTERIOR

- Composite Sandwich Panel Roof
- High Density PVC Frame and Panelling to the Front Quarter
- Meranti Timber Side and Rear Frame
- White 3mm Ally composite Cladding
- Black External Trim
- Checker Plate Front, Sides and Rear
- Security Mesh Locking Door
 Radius Cnr Main Door
- Checker Plate Door Entry Surround
- Roll-out Awning
- Double Glazed Push-out Windows and Integrated Blinds
- Galvanised Front Tunnel Boot with Access Doors
- Checkerplate Wheel Spats
- 2 x LED Mini Roof Skylight with Blinds and Flyscreens (1 in Bedroom + 1 in Lounge)
- - 0 /
- External Fold Down Picnic Table

PLUMBING

- 2 x Up to 95L Water Tanks
- 1 x 95L Grey Water tank
- Cassette Toilet
- 2 x 9Kg Gas Bottles
- Gas/Electric Hot Water System
- 12V Water Pump
- Large Deep Bowl Stainless
 Kitchen Sink with Drainer
- Filtered Water Tap at Kitchen Sink
- Flick Mixer Taps Kitchen
- Mains Pressure Water Inlet
- Waste Water Outlet
- Lockable Water Tank Inlet
- Water Tank Gauges
- A-Frame Mains Pressure Tap
- External Gas Bayonet near Front Tunnel Boot

- Alpha Ultra duty 3300kg rated independent suspension
- Supagal Australian Made Heavy Duty Chassis
- 245/75R16 All Terrain Tyres 16" Alloy wheels
- 10" Electric Brakes to All Wheels
- DO35 Coupling
- Lockable Coupling with Twin Safety Chains
- Breaksafe Break-Away Safety System
- 400mm drawbar extension
- CarryPro 2 Toolbox with 2x Jerry Can Holders
- A-Frame Tap with Protection
- Water Tank Stoneguards
- 8" Jockey Wheel
- Wind Up Jack
- Galvanised Wheel Arches
- Heavy Duty 2 Arm Bumper
- Spare Wheel Fitted to Bumper Bar Bolt On
- Drop Down Stabilizer Stands



The Forerunner range truly caters to today's modern and adventurous traveller planning a trip of a lifetime. Boasting a high-quality finish, durable exterior and superb craftsmanship, the Forerunner by Design RV offers the best of both comfort and ruggedness. Available in a range of layouts to suit all caravanning needs this van has been designed to have a luxury finish, be equipped with a number of high end appliances and safety features.







FORERUNNER TOURING – STANDARD SPECIFICATIONS



INTERIOR

- Complite Poly Floor
- Full Laminate Splashback and Benchtops
- Stylish Positive Locking Door
- Large Stylish Grab Handle on Entry Wall at Door (Where Available)
- Internal Roof Height of 6'6"
- Recessed Cook Top with Laminex Lid Over Stove
- Bedhead Padding
- Innerspring Mattress Queen or Single Beds
- Premium Vinyl Flooring
- Lift-up Under Bed Storage (Not Standard on Single Bed Models)
- Smooth Glide Drawers on Metal Runners
- Latches with Soft Open Gas Struts
- Plastic Cutlery Drawer Insert
- Plush Upholstery with Side Swabs to Dinette
- Square Edge Profile Benchtops
- Mirror in Ensuite
- Separate Shower and Toilet Ensuite with Glass shower door
- Full Height Linen Cupboard in Ensuite with Single drawer above
- 2 x Single Towel Rails and Toilet Roll Holder
- Wardrobe Cutouts with 240V Plug and 12 Volt USB Points

- External Generator Compartment (Except Design 2-1, Design 10 and Family Layouts)
- Bulk Head with LED Strip Lighting Kitchen/Lounge Area Only
- Smoke Detector
- Fire Extinguisher

ELECTRICAL

- Battery 1 x 300Ah Lithium
- 2 x 220 Solar Panels
- Projecta PM235c Smart Charger
- Omni-Directional Digital Antenna
- Tropical Rated 3 Way 2 Door Fridge with Separate Freezer. Vented through Roof
- Gree 3.5kw Reverse Cycle Air Conditioning
- Microwave Oven
- 12V Rangehood
- 3 x Gas and 1 x 240 Hotplates with Griller
- 28" Smart TV
- Top Load Washing Machine (Except Family Layouts, Optional Front Load W/M Only) (Design 9 and 10 Fitted with W/M)
- CD/Radio Player
- 2 x Interior speakers mounted underneath overhead cabinets
- 2 x External Marine Speakers
- 3 x LED External Awning Lights (Amber/White)
- LED Interior Lighting Throughout

- 2 x LED Reading Lights in Bedroom
- 2 x LED Reading Lights in Lounge and 1 Per Bunk
- 12 Pin Trailer Plug
- 1 x External Anderson Plug for Portable Solar Charging
- 12V Fan Hatch to Shower and Toilet
- 50amp Anderson Plug
- Power Points (2 x Bedroom, 1 x Kitchen, 1 x Lounge, 1 x At Each Bunk)
- 240V 15amp Inlet And 240V 10amp Outlet Circuit Breaker And Earth Leakage
- 12v/USB Socket at Kitchen Table, Outside Table and Bunks
- TV Coaxial Point at Outside Table
- Entry Light and Grab Handle
- Reversing Camera and Car Monitor Kit
- 12V/USB Socket at Kitchen Table and Outside Table
- TV Coaxial Point at Outside Table
- LED Entry Light and Grab Handle

EXTERIOR

- Composite Sandwich Panel Roof
- High Density PVC Frame and Panelling to the Front Quarter
- Meranti Timber Side and Rear Frame
- Aluminium Composite Cladding Front, Sides and Rear
- Black External Trim
- Checker Plate Front, Sides and Rear
- Security Mesh Locking Door
 2 Radius Cnr Main Door

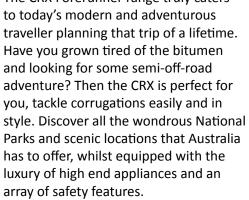
- Checker Plate Door Entry Surround
- Roll-out Awning
- Double Glazed Push-out Windows and Integrated Blinds
- Galvanised Front Tunnel Boot with Access Doors
- Wheel Spats
- 2 x LED Mini Roof Skylight with Blinds and Flyscreens (1 in Bedroom + 1 in Lounge)
- External Fold Down Picnic Table
- Fully Galvanised Lined Generator Compartment (Layout Dependent)
- Touring Toolbox with Gas Bottle Storage

PLUMBING

- 2 x Up to 95L Water Tanks
- 2 x 9Kg Gas Bottles
- Cassette Toilet
- Gas/Electric Hot Water System
- 12V Water Pump
- Large Deep Bowl Stainless
 Kitchen Sink with Drainer
- Filtered Water Tap at Kitchen Sink
- Flick Mixer Taps Kitchen
- Mains Pressure Water Inlet
- Waste Water Outlet
- Lockable Water Tank Inlet
- Water Tank Gauges
- A-Frame Mains Pressure Tap
- External Gas Bayonet near Front Tunnel Boot

- Leaf Spring Suspension
- Supagal Australian Made Heavy Duty Chassis
- 235/75/R15 All Terrain Tyres and15" Alloy Wheels up to 21'6 Models
- 245/75/R16 All Terrain Tyres and 16" Alloy Wheels (Design 1-1 Only)
- 10" Electric Brakes to All Wheels Except Design 1-1 uses 12" Brakes
- 2" Chassis Raiser on 4" Chassis Only
- 50mm Ball Coupling
- Lockable Coupling with Twin Safety Chains
- Breaksafe Break-Away Safety System
- A-Frame Tap with Protection
- Water Tank Stoneguards
- 8" Jockey Wheel
- Wind Up Jack
- Galvanised Wheel Arches
- Heavy Duty 3 Arm Bumper
- Spare Wheel Fitted to Bumper Bar Bolt On
- Drop Down Stabilizer Stands











CRX - STANDARD SPECIFICATIONS



INTERIOR

- Complite Poly Floor
- Full Laminate Splashback and Benchtops
- Stylish Positive Locking Door
- Large Stylish Grab Handle on Entry Wall at Door (Where Available)
- Internal Roof Height of 6'6"
- Recessed Cook Top with Laminex Lid Over Stove
- Bedhead Padding
- Innerspring Mattress
- Queen or Single Beds
- Premium Vinyl Flooring
- Lift-up Under Bed Storage (Not Standard on Single Bed Models)
- Smooth Glide Drawers on Metal Runners
- Stylish Positive Locking European Door Latches with Piano hinges
- Latches with Soft Open Gas Struts
- Plastic Cutlery Drawer Insert
- Plush Upholstery with Side Swabs to Dinette
- Square Edge Profile Benchtops
- Mirror in Ensuite
- Separate Shower and Toilet Ensuite with Glass shower door
- Full Height Linen Cupboard in Ensuite with Single drawer above
- 2 x Single Towel Rails and Toilet Roll Holder
- Wardrobe Cutouts with 240V Plug and 12 Volt USB Points

- External Generator Compartment (Except Design 2-1, Design 10 and Family Layouts)
- Bulk Head with LED Strip Lighting Kitchen/Lounge Area Only
- Smoke Detector
- Fire Extinguisher

ELECTRICAL

- Battery 1 x 300Ah Lithium
- 3 x 220 Solar Panels
- Projecta PM335c Smart Charger
- Omni-Directional Digital Antenna
- 190l compressor fridge/freezer
- Gree 3.5kw Reverse Cycle Air Conditioning
- Microwave Oven
- 12V Rangehood
- 3 x Gas and 1 x 240 Hotplates with Griller
- 28" Smart TV
- 2 x 12v Fans
- Top Load Washing Machine (Except Family Layouts, Optional Front Load W/M Only)
- CD/Radio Player
- 2 x Interior speakers mounted underneath overhead cabinets
- 2 x External Marine Speakers
- LED Work light 17" Fr and 17" Rr
- 3 x LED External Awning Lights (Amber/White)
- LED Interior Lighting Throughout
- 2 x LED Reading Lights in Bedroom
- 2 x LED Reading Lights in Lounge and 1 Per Bunk

- 12 Pin Trailer Plug
- 1 x External Anderson Plug for Portable Solar Charging
- 12V Fan Hatch to Shower and Toilet
- 50amp Anderson Plug
- Power Points (2 x Bedroom, 1 x Kitchen, 1 x Lounge, 1 x At Each Bunk)
- 240V 15amp Inlet And 240V 10amp Outlet Circuit Breaker And Earth Leakage
- 12v/USB Socket at Kitchen Table, Outside Table and Bunks
- TV Coaxial Point at Outside Table
- Entry Light and Grab Handle
- Reversing Camera and Car Monitor Kit
- 12V/USB Socket at Kitchen Table and Outside Table
- TV Coaxial Point at Outside Table
- LED Entry Light and Grab Handle
- 12V Fan Hatch to Shower and Toilet

EXTERIOR

- Composite Sandwich Panel Roof
- High Density PVC Frame and Panelling to the Front Quarter
- Meranti Timber Side and Rear Frame
- Aluminium Composite Cladding Front, Sides and Rear
- Black External Trim
- Checker Plate Front, Sides and Rear
- Security Mesh Locking Door
 2 Radius Cnr Main Door
- Checker Plate Door Entry Surround
- Roll-out Awning

- Double Glazed Push-out Windows and Integrated Blinds
- Galvanised Front Tunnel Boot with Access Doors
- Checkerplate Wheel Spats
- 2 x LED Mini Roof Skylight with Blinds and Flyscreens (1 in Bedroom + 1 in Lounge)
- External Fold Down Picnic Table
- Fully Galvanised Lined Generator Compartment (Layout Dependant)
- Fully Galvanised Lined Storage Box (Layout Dependant)

PLUMBING

- 2 x Up to 95L Water Tanks
- 1 x 95L Grey Water tank
- Cassette Toilet
- 2 x 9Kg Gas Bottles
- Gas/Electric Hot Water System
- 12V Water Pump
- Large Deep Bowl Stainless Kitchen Sink with Drainer
- Filtered Water Tap at Kitchen Sink
- Flick Mixer Taps Kitchen
- Mains Pressure Water Inlet
- Waste Water Outlet
- Lockable Water Tank Inlet
- Water Tank Gauges
- A-Frame Mains Pressure Tap
- External Gas Bayonet near Front Tunnel Boot

- ALPHA "Ultra Duty" 3.3T Single Shock Tandem Independent Suspension (Note: Single Axle Design 1-1 only. 3T Independent Suspension)
- Supagal Australian Made Heavy Duty Chassis
- 265/75/R16 All Terrain Tyres and R16" Alloy Wheels
- 10" Electric Brakes to All Wheels Except Design 1-1 uses 12" Brakes
- 6" Heavy Duty Chassis
- 6" A-Frame return to Spring Hangers
- 400mm Drawbar Extension
- CarryPro 4 Toolbox with 2x Jerry Can Holders with BBQ slide
- DO35 Coupling
- Lockable Coupling with Twin Safety Chains
- Breaksafe Break-Away Safety System
- A-Frame Tap with Protection
- Water Tank Stoneguards
- 8" Jockey Wheel
- Wind Up Jack
- Galvanised Wheel Arches
- Heavy Duty 3 Arm Bumper
- Spare Wheel Fitted to Bumper Bar Bolt On
- Drop Down Stabilizer Stands



the agility of the Stryker. The Stryker has been designed for the explorer who is looking to head off the beaten track into Australia's ever changing landscape in comfort.







STRYKER – STANDARD SPECIFICATIONS



INTERIOR

- Complite poly floor
- Full Laminate Splashback and Benchtops
- Stylish Positive Locking Door
- Large Stylish Grab Handle on Entry Wall at Door
- Internal Roof Height of 6'6"
- Recessed Cook Top with Laminex Lid Over Stove
- Bedhead Padding
- Innerspring Mattress Queen
- Premium Vinyl Flooring
- Lift-up Under Bed Storage (Not Standard on Single Bed Models)
- Smooth Glide Drawers on Metal Runners
- Stylish Positive Locking European Door Latches with gas struts
- Plastic Cutlery Drawer Insert
- Plush Upholstery with Side Swabs to Dinette
- Square Edge Profile Benchtops
- Mirror in Ensuite
- Separate Shower and Toilet Ensuite with Glass shower door
- Full Height Linen Cupboard in Ensuite
- 2 x Single Towel Rails and Toilet Roll Holder
- Wardrobe Cutouts with 240V Plug and 12 Volt USB Points
- Smoke Detector
- Fire Extinguisher

ELECTRICAL

- Battery 1 x 300Ah Lithium
- 3 x 220 Solar Panels
- Projecta PM335C Smart Charger
- Omni-Directional Digital Antenna
- 190l compressor fridge/freezer
- Gree 3.5kw Reverse Cycle Air Conditioning
- Microwave Oven
- 12V Rangehood
- 3 x Gas and 1 x 240 Hotplates with Griller
- 24" TV/DVD combo
- External TV Bracket
- 2 x 12v Fans
- Wall Mounted Washing Machine
- CD/Radio Player
- 2 x Interior speakers mounted underneath overhead cabinets
- 2 x External Marine Speakers
- LED Work light 17" Fr and 17" Rr
- 3 x LED External Awning Lights (Amber/White)
- LED Interior Lighting Throughout
- 2 x LED Reading Lights in Bedroom
- 2 x LED Reading Lights in Lounge and 1 Per Bunk
- 12 Pin Trailer Plug
- 1 x External Anderson Plug for Portable Solar Charging
- 12V Fan Hatch to Shower and Toilet
- 50amp Anderson Plug
- Power Points (2 x Bedroom, 1 x
 Kitchen, 1 x Lounge, 1 x At Each Bunk)
- 240V 15amp Inlet And 240V 10amp Outlet Circuit Breaker

- And Earth Leakage
- 12v/USB Socket at Kitchen Table, Outside Table and Bunks
- TV Coaxial Point at Outside Table
- Entry Light and Grab Handle
- Reversing Camera and Car Monitor Kit
- 12V/USB Socket at Kitchen Table and Outside Table
- TV Coaxial Point at Outside Table
- LED Entry Light and Grab Handle
- 12V Fan Hatch to Shower and Toilet

EXTERIOR

- Composite Sandwich Panel Roof
- High Density PVC Frame and Panelling to the Front Quarter
- Meranti Timber Side and Rear Frame
- Aluminium Composite Cladding Front, Sides and Rear
- Black External Trim
- Checker Plate Front, Sides and Rear
- Security Mesh Locking Door
 Radius Cnr Main Door
- Checker Plate Door Entry Surround
- Roll-out Awning
- Double Glazed Push-out Windows and Integrated Blinds
- Galvanised Front Tunnel Boot with Access Doors
- Checkerplate Wheel Spats
- External Fold Down Picnic Table
- 1 x LED Mini Roof Skylight with Blind to Lounge and 1 Large LED Roof Sunlight to Bedroom
- Carrypro 2 Toolbox

PLUMBING

- 2 x Up to 95L Water Tanks
- 1 x 95L Grey Water tank
- Cassette Toilet
- 2 x 9Kg Gas Bottles
- Gas/Electric Hot Water System
- External Shower
- 12V Water Pump
- Large Deep Bowl Stainless Kitchen Sink
- Filtered Water Tap at Kitchen Sink
- Flick Mixer Taps Kitchen
- Mains Pressure Water Inlet
- Waste Water Outlet
- Lockable Water Tank Inlet
- Water Tank Gauges
- A-Frame Mains Pressure Tap
- External Gas Bayonet near Front Tunnel Boot

- 3t Dual Shock Independent Suspension (Off Road)
- Supagal Australian Made Heavy Duty Chassis
- 265/75/R16 All Terrain Tyres and R16" Alloy Wheels
- 12" Electric Brakes
- 400mm Drawbar Extension
- CarryPro 2 Toolbox with 2x Jerry Can Holders
- DO35 Coupling
- Lockable Coupling with Twin Safety Chains
- Breaksafe Break-Away Safety System
- A-Frame Tap with Protection
- Water Tank Stoneguards
- 8" Jockey Wheel
- Wind Up Jack
- Galvanised Wheel Arches
- Heavy Duty 3 Arm Bumper
- Spare Wheel Fitted to Bumper Bar Bolt On
- Drop Down Stabilizer Stands
- Colour Coded Scrub Bars

MICA ACX Mica ACX -Off Road

Pulling in with style and functionality, the "Mica ACX" Series showcases all the features you could ever dream of needing for your Australian adventure. Whether it's the peace of mind and safety provided by the high quality reversing camera, enjoying the down time with the TV and sound system, or perhaps the serenity of lying in your queen sized bed alongside one of Australia's beautiful beaches - the Mica ACX Series will have you traveling in luxury, while still being exceptionally durable and standing the test of time and adventure.







MICA ACX - OFF ROAD - STANDARD SPECIFICATIONS



INTERIOR

- Complite poly floor
- Solid ply CNC machined furniture
- Full Laminate Splashback and Benchtops
- Midnight Dynamic Pack
- Stylish Positive Locking Door
- Large Stylish Grab Handle on Entry Wall at Door (Where Available)
- Internal Roof Height of 6'6"
- Recessed Cook Top with Laminex Lid Over Stove
- Bedhead Padding
- Innerspring Mattress Queen or Single Beds
- Premium Vinyl Flooring
- Lift-up Under Bed Storage (Not Standard on Single Bed Models)
- Smooth Glide Drawers on Metal Runners
- Stylish Positive Locking European Door Latches with Soft Open Gas Struts
- Plastic Cutlery Drawer Insert
- Plush Upholstery with Side Swabs to Dinette
- Square Edge Profile Benchtops
- Mirror in Ensuite
- Separate Shower and Toilet Ensuite with Glass shower door
- Full Height Linen Cupboard in Ensuite with Single drawer above
- 2 x Single Towel Rails and Toilet Roll Holder

- Wardrobe Cutouts with 240V Plug and 12 Volt USB Points
- External Generator Compartment (Except Design 2-1, Design 10 and Family Layouts)
- LED Strip Lighting, OHC Bedroom/ Lounge/Kitchen/Ensuite – Kickboard to Kitchen Area Only
- Smoke Detector
- Fire Extinguisher

ELECTRICAL

- Battery 2 x 300Ah
- 3 x 220 Solar Panels
- 3000w inverter
- Projecta PM335c Smart Charger
- Omni-Directional Digital Antenna
- 216l compressor fridge/freezer
- Gree 3.5kw Reverse Cycle Air Conditioning
- Gusto Dust Reduction System
- Microwave Oven
- 12V Rangehood
- 3 x Gas and 1 x 240 Hotplates with Griller
- 28" Smart TV
- 2 x 12v Fans
- Top Load Washing Machine (Except Family Layouts, Optional Front Load W/M Only)
- CD/Radio Player
- 2 x Interior speakers mounted underneath overhead cabinets
- 2 x External Marine Speakers
- LED Work light 17" Fr and 17" Rr

- 3 x LED External Awning Lights (Amber/White)
- LED Interior Lighting Throughout
- 2 x LED Reading Lights in Bedroom
- 2 x LED Reading Lights in Lounge and
 1 Per Bunk
- 12 Pin Trailer Plug
- 1 x External Anderson Plug for Portable Solar Charging
- 12V Fan Hatch to Shower and Toilet
- 50amp Anderson Plug
- Power Points (2 x Bedroom, 1 x Kitchen, 1 x Lounge, 1 x At Each Bunk)
- 240V 15amp Inlet And 240V 10amp Outlet Circuit Breaker And Earth Leakage
- 12v/USB Socket at Kitchen Table, Outside Table and Bunks
- 12v Wireless Phone Chargers to Bedside Tables
- TV Coaxial Point at Outside Table
- Entry Light and Grab Handle
- Reversing Camera and Car Monitor Kit
- 12V/USB Socket at Kitchen Table and Outside Table
- TV Coaxial Point at Outside Table
- LED Entry Light and Grab Handle
- 12V Fan Hatch to Shower and Toilet

EXTERIOR

- One piece composite Front, roof and rear (No joins)
- Aluminium Frame
- Quality Roll-out Awning

- Double Glazed Push-out European Style Windows and Integrated Blinds with 'Midge Proof' Flyscreens
- Black External Trim
- Fully Galvanised Lined Front Tunnel Boot with Large Access Doors to Both Sides
- Checker Plate Front, Sides and Rear (800mm High)
- Aluminium Composite Cladding Front, Sides and Rear
- Security Mesh Locking Door
 2 Radius Cnr Main Door
- 2 x Mini Roof Skylights with Blind and Flyscreen 1 in Bedroom + 1 in Lounge
- 2 x External Large Fold Down Picnic Table
- Fully Galvanised Lined Generator
 Compartment (N/A F2 Family Layout)
- Checker Plate Door Entry Surround
- Checker Plate Wheel Spats
- Fold out solid steps with handrail

PLUMBING

- 2 x Up to 95L Water Tanks
- 1 x 95L Grey Water tank
- Cassette Toilet
- 2 x 9Kg Gas Bottles
- Diesel Heater
- Instant Gas Hot Water System
- External Shower
- 12V Water Pump
- Large Deep Bowl Stainless
 Kitchen Sink with Drainer
- Filtered Water Tap at Kitchen Sink

- Flick Mixer Taps Kitchen
- Mains Pressure Water Inlet
- Waste Water Outlet
- Lockable Water Tank Inlet
- Water Tank Gauges
- A-Frame Mains Pressure Tap
- External Gas Bayonet near Front Tunnel Boot

- Dual Shock Independent Suspension
 Off Road
- Supagal Australian Made Heavy Duty Chassis
- 6" Heavy Duty Chassis
- 265/70/R17 17" Custom Alloy Wheels
- 12" Electric Brakes
- DO35 Coupling
- Lockable Coupling with Twin Safety Chains
- Breaksafe Break-Away Safety System
- ACX Jumbo 500 Toolbox with Stone Shield and Wood Box
- 400mm drawbar extension
- A-Frame Tap with Protection
- Water Tank Stoneguards
- 8" Jockey Wheel
- Wind Up Jack
- Galvanised Wheel Arches
- Heavy Duty 3 Arm Bumper
- Spare Wheel Fitted to Bumper Bar Bolt On
- Drop Down Stabilizer Stands
- Solid Fold Out Step with Handrail



With a fully outdoor kitchen and external shower, you'll truly be experiencing the great outdoors as you adventure around Australia in our HC-X.







HCX HYBRID – STANDARD SPECIFICATIONS



INTERIOR

- Complite poly floor
- Solid ply CNC machined furniture
- Full Laminate Splashback and Benchtops
- Midnight Dynamic Pack
- Stylish Positive Locking Door
- Internal Roof Height of 6'6"
- Recessed Cook Top with Laminex Lid Over Stove
- Bedhead Padding
- Innerspring Mattress Queen
- Premium Vinyl Flooring
- Lift-up Under Bed Storage
- Smooth Glide Drawers on Metal Runners
- Stylish Positive Locking European Door Latches with Soft Open Gas Struts
- Plastic Cutlery Drawer Insert
- Plush Upholstery with Side Swabs to Dinette
- Square Edge Profile Benchtops
- Mirror in Ensuite
- Separate Shower and Toilet Ensuite with Glass shower door
- Full Height Linen Cupboard in Ensuite with Single drawer above
- 2 x Single Towel Rails and Toilet Roll Holder
- Wardrobe Cutouts with 240V Plug and 12 Volt USB Points
- LED feature strip lighting above bed and kitchen overhead cupboards
- Smoke Detector
- Fire Extinguisher

ELECTRICAL

- Battery 1 x 300Ah Lithium
- 3 x 160 Solar Panels
- Projecta PM335c Smart Charger
- 3000w inverter
- 30amp DCDC Charger
- Omni-Directional Digital Antenna
- 148l compressor fridge/freezer
- Gree 3.5kw Reverse Cycle Air Conditioning
- Microwave Oven
- Combination Diesel Heater/Hot Water Service
- 12V Rangehood
- 2 Burner Induction Cooktop to Kitchen
- 2 Burner Induction Cooktop to External Slide Out Kitchen
- 28" Smart TV
- 2 x 12v Fans
- 3kg Wall Mounted Washing Machine
- CD/Radio Player
- 2 x Interior speakers mounted underneath overhead cabinets
- 2 x External Marine Speakers
- LED Work light 17" Fr and 17" Rr
- 2 x LED External Awning Lights (Amber/White)
- LED Interior Lighting Throughout
- 2 x LED Reading Lights in Bedroom
- 2 x LED Reading Lights in Lounge
- 12 Pin Trailer Plug
- 1 x External Anderson Plug for Portable Solar Charging

- 12V Fan Hatch to Shower and Toilet
- 50amp Anderson Plug to Toolbox Next to Fridge Slide
- Power Points (2 x Bedroom, 1 x Kitchen, 1 x Lounge, 1 x At Each Bunk)
- 240V 15amp Inlet And 240V 10amp Outlet Circuit Breaker And Earth Leakage
- 240v Double Powerpoint to Tunnel Boot
- 12v/USB Socket at Kitchen Table,
 Outside Table and Bunks
- TV Coaxial Point at Outside Table
- Entry Light and Grab Handle
- Reversing Camera and Car Monitor Kit
- 12V/USB Socket at Kitchen Table and Outside Table
- TV Coaxial Point at Outside Table
- LED Entry Light and Grab Handle
- 12V Fan Hatch to Shower and Toilet

EXTERIOR

- Full Sandwich Panel Composite Construction
- 13 ft wind out awning
- Double glazed and tinted
 Push-out windows
- 'Midge proof' flyscreens and blockout blinds to all windows
- Fully galvanised lined tunnel boot
- Stainless steel pull out kitchen to tunnel boot"

- Fold out solid step with handle
- Security mesh locking door
- Radius corner main door
- Large skylight over bed with blind and flyscreen
- 600mm Checker Plate
- 2 x picnic tables
- Checker Plate wheel spats
- King size toolbox with large fridge slide and storage
- 2250mm overall width

PLUMBING

- 2 x 65L Water Tanks
- 1 x 65L Grey Water tank
- Cassette Toilet
- Combination Diesel HWS and Heater
- 12V Water Pump
- External Shower
- Large Deep Bowl Stainless
 Kitchen Sink with Drainer
- Filtered Water Tap at Kitchen Sink
- Flick Mixer Taps Kitchen
- Mains Pressure Water Inlet
- Waste Water Outlet
- Lockable Water Tank Inlet
- Water Tank Gauges
- A-Frame Mains Pressure Tap

- Alpha Extreme Duty Dual Shock
 Independent Suspension Off Road
- Supagal Australian Made
 Heavy Duty Chassis
- 4" Heavy Duty Chassis
- 265/75/R17 17" Mud Terrain Tyres and Custom Alloy Wheels
- 12" Electric Brakes
- DO35 Coupling
- Lockable Coupling with Twin Safety Chains
- Breaksafe Break-Away Safety System
- 400mm drawbar extension
- Jumbo Toolbox with Fridge Slide and Wood Box
- A-Frame Tap with Protection
- Water Tank Stoneguards
- 8" Jockey Wheel
- Wind Up Jack
- Galvanised Wheel Arches
- Heavy Duty 3 Arm Bumper
- Spare Wheel Fitted to Bumper Bar Bolt On
- 2 x bolt on jerry can holders to rear bumper
- Drop Down Stabilizer Stands
- Solid Fold Out Step with Handrail

RANGE CONFIGURATIONS



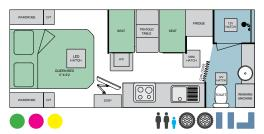
Layouts Key

- Getaway
- Forerunner
- CRX
- Odyssey
- Stryker
- Mica ACX
- НСХ

- Single axle
- Tandem axle
- Café seating
- L-Shaped seating
- Club seating
- Recliners
- Bench seat

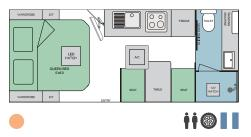


V2-1 19'

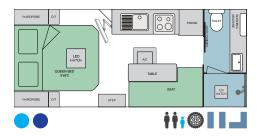


^{*}All Listed Measurements are External

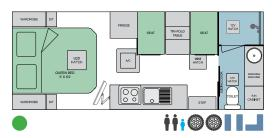
HCX 16C



V1-0 17'4"



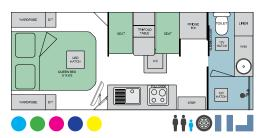
V3 19'6"



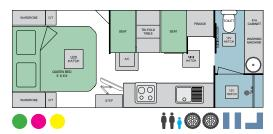
V161



V1-1 18'8"



V4 19'8"



RANGE CONFIGURATIONS

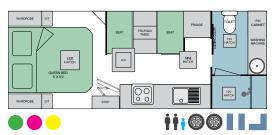


Layouts Key

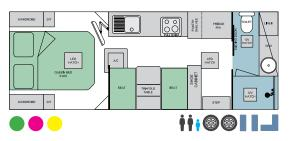


- Forerunner
- CRX
- Odyssey
- Stryker
- Mica ACX
- HCX

V4+ 20'2"



V5-2 20'6"



Recliners

Bench seat

Single axle

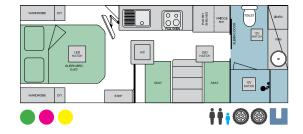
Café seating

Club seating

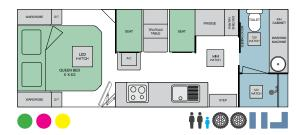
L-Shaped seating

Tandem axle

V5-3 20'6"



V6 21'



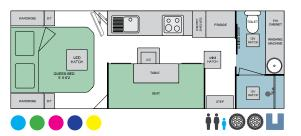
Adult



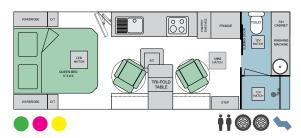
3rd bunk option

Child Drop down table option (Bench, L-Shape & Club Lounge only)

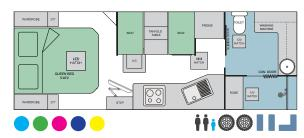
V7 Club 21'6"



V7 Recliner 21'6"



V7-7 21'8"



^{*}All Listed Measurements are External

RANGE CONFIGURATIONS



Layouts Key



- Forerunner
- CRX
- Odyssey
- Stryker
- Mica ACX
- HCX

- Single axle
- Tandem axle
- Café seating
- L-Shaped seating
- Club seating
- Recliners
- Bench seat

Recliners

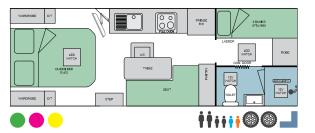


(bench, E-shape & club Ec

F2-6 21'10"

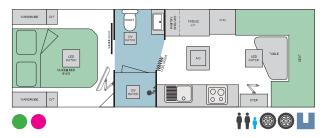
Adult

Child

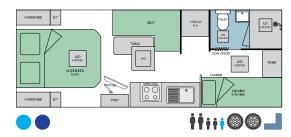


*All Listed Measurements are External

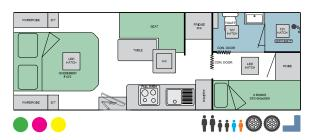
V10 22'10"



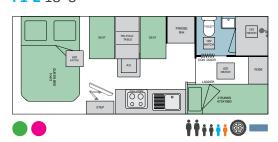
F1-5 20'6"



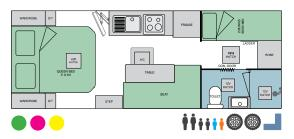
F2-7 21'10"



F1-2 18' 8"



F2 21'



F4 24'10"

